

Carbohydrate Analysis HPLC Columns

Chromatography Application Notes

For over 30 years, Concise Separations has supplied the world with superior HPLC products and columns providing customers with solutions for all types of carbohydrate separations. In this issue, we highlight some exciting new applications developed for customers using our Carbohydrate Analysis HPLC columns.



Introduction

CARBOSep Columns for Carbohydrate

Ligand exchange is the preferred method for the separation of many sugars and sugar alcohols due to the simple water eluent. In ligand exchange, the negatively charged hydroxyl groups on the carbohydrate molecule interact with the positively charged metal loaded groups on the chromatography substrates. The carbohydrates are eluted by the polar water eluent mobile phase which competes for the sites on the metal ion. Besides the ligand exchange mechanism, several secondary mechanisms' processes are also involved in the separation of the carbohydrates including size exclusion and normal phase partitioning. HPLC columns packed with low cross-linked polymers (gels) serve as the primary packings for carbohydrate analysis columns, and are available from a number of suppliers. In order to maximize the separation of a wide variety of samples, Concise Separations has developed the most complete line of carbohydrate analysis columns available on the market by combining ligand exchange (metals), size exclusion and partitioning (crosslinkage of polymer), particle size (column efficiency) and column size (speed versus resolution).

Features

CARBOSep columns are packed with chemically stable polymeric polystyrene divinylbenzene copolymers varying in percent cross-linkage and particle sizes.

- Stable at high temperatures up to 95°C
- Consistent performance from column to column, and polymer batch to polymer batch
- · The simplest and safest eluent of all—water
- More choices of columns utilizing combinations of crosslinkage (porosity), particle size, metal ligands and column formats to maximize your separation

The Concise Separations Difference

Table 1 illustrates the number of Concise Separations carbohydrate columns available to maximize your separation needs compared to the other leading companies in the industry. The chart does not include ion exclusion

columns (ligand in the hydrogen form). Please refer to the *Chromatography Application Notes—Organic Acids Analysis HPLC Columns* on organic acids analysis to see the Concise Separations difference for organic acids analysis columns.

Table 1. Column Comparison

CONCISE SEPARATIONS	4% XL	6% XL	7% XL	8% XL	COLUMN SIZE (mm)	IONIC FORM	PARTIC SIZE (µ
CarboSep CHO 411	Χ				300x7.8	Sodium	20
CarboSep CHO 682		Χ			300x7.8	Lead	7
CarboSep CHO 611		Χ			300x6.5	Sodium	10
CarboSep CHO 611OH		Χ			150x6.5	Sodium	10
CarboSep CHO 620		Χ			300x6.5	Calcium	10
CarboSep CHO 782			Χ		300x7.8	Lead	7
CarboSep CHO 882				Χ	300x7.8	Lead	7
CarboSep CHO 882 FA				Χ	150x7.8	Lead	7
CarboSep CHO 87C FA				Χ	100x7.8	Calcium	8
CarboSep CHO 87MM				Χ	300x7.8	Sodium/Calcium	8
CarboSep USP L19				Χ	250x4.0	Calcium	8
CarboSep CHO 820				Χ	300x7.8	Calcium	9
CarboSep CHO 87C FA				Χ	100x7.8	Calcium	9
CarboSep CHO 87C				Х	300x7.8	Calcium	9
CarboSep CHO 87K				Х	300x7.8	Potassium	9
CarboSep CHO 87N				X	300x7.8	Sodium	9
CarboSep CHO 87P				X	300x7.8	Lead	9
Bio-Rad					occar ic	2000	
Aminex™ HPX-42C Column	X				300x7.8	Calcium	25
Aminex [™] HPX-87C Column				X	300x7.8	Calcium	9
Aminex [™] HPX-87C Column (USP L19)				X	300x7.8	Calcium	9
Aminex [™] HPX-87K Column				X	300x7.8	Potassium	9
Aminex TM HPX-87N Column				X	300x7.8	Sodium	9
Aminex [™] HPX-87P Column				X	300x7.8	Lead	9
Fast Carbohydrate Column				X	100x7.8	Calcium	9
				Λ	100%7.0	Calciani	
Phenomenex Rezex™RNO-Oligosaccharide	X				200x10.0	Sodium	12
Rezex™ RAM-Carbohydrate Ag+				X	300x7.8	Silver	8
Rezex TM RCM-Monosaccharide Ca+				X	300x7.8	Calcium	8
Rezex TM RCU-USP Sugar Alcohols						Calcium	8
Rezex TM RKP-Potassium K+				X	250x4.0 300x7.8	Potassium	8
Rezex TM RNM-Carbohydrate Na+				X	300x7.8	Sodium	8
Rezex TM RPM-Monosaccharide Pb++				X	300x7.8	Lead	8
Rezex [™] RPM-Monosaccharide Pb++ USP				X	100x7.8	Lead	8
RPM-Monosaccharide Pb++ (Fast Analysis)				X	100x7.8	Lead	8
Shodex							
Sugar SC1011				N/A	300x8.0	Calcium	6
Sugar SC1821				N/A	300x8.0	Calcium	6
Sugar SP0810				N/A	300x8.0	Lead	7
Sugar SC1211				N/A	250x6.0	Calcium	6
Sugar SZ5532				N/A	150x6.0	Zinc	6
MN-431				N/A	250x4.0	Calcium	N/A
Supelco							
Supelcogel™ C-611				N/A	300x7.8	Mixed	9
Supelcogel™ Ca				N/A	300x7.8	Calcium	9
Supelcogel™ K				N/A	300x7.8	Potassium	9

How to Choose a Column for Your Sample

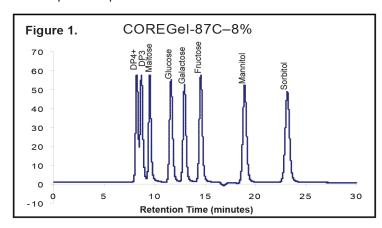
In choosing the best column for your application, there are several factors to consider:

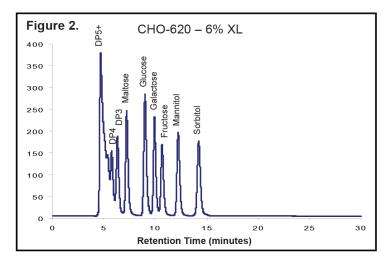
- Resolution of peaks of interest
- Analysis time
- Selectivity (elution order of peaks)
- Durability

By combining polymer cross-linkage, particle size and metal ligand in a variety of column formats, Concise Separations offers more column choices to maximize your separation needs.

Resolution and Cross-linkage Effect

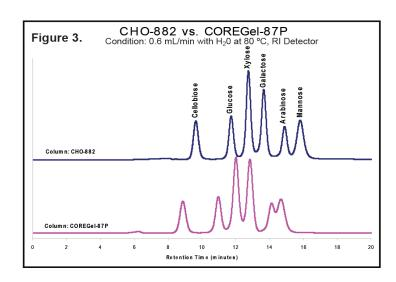
The lower the cross-linkage, the larger the pore size. For samples containing larger sugar polymers, the industry standard 8% cross-linked (xl) polymer may not adequately resolve your sample.





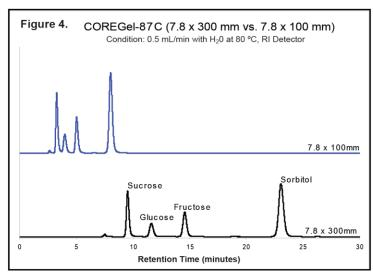
Resolution and Particle Size Effect

The separation below illustrates how using a smaller particle size (7 μ M) in the **CHO 882** column can improve the separation compared to the same type of ligand exchange column, **CHO 87P** using a 9 μ M particle:



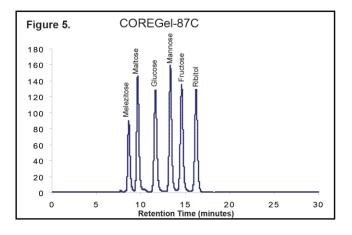
Analysis Time and Column Size

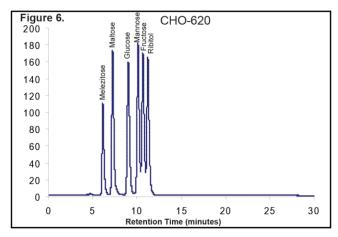
The analysis time is influenced by a number of factors including flow rate, temperature, column size and polymer cross-linkage. Since polymeric gels are sensitive to pressure, the higher the polymeric cross-linkage, the higher the flow rate you can use to shorten your analysis time. However, lower cross-linked polymers in general give better resolution. The easiest way to shorten analysis time for simple sugar samples is to use a smaller column.



Selectivity and Ligand Exchange

The type of metal attached to the polymeric material has a dramatic effect on both selectivity and analysis time of the sample. The industry standard calcium form 8% cross-linked material adequately separates a wide array of sugars and sugar alcohols. The chromatogram below illustrates how the **CHO 87C** with the calcium form 8%xl polymer can better separate a sample compared to the **CHO 620** column packed with calcium form 6%xl polymer. Please refer to the Resolution and Cross-linkage Effect section that shows a superior separation when using the **CHO 620** column versus the **CHO 87C** column for another type of sample:





Using the same column format and polymer, but by altering the metal ligand, **Figure 7** shows how a mixed mode column packed with calcium and sodium form polymer, can greatly improve a separation compared to the industry standard calcium form 8% cross linked polymer.

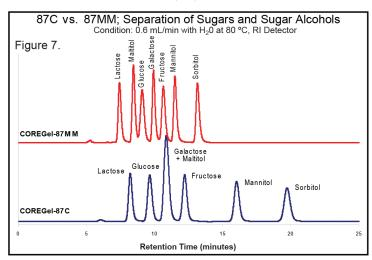


Table 2. CARBOSep Column Comparison Chart

CONCISE SEPARATIONS	CROSS- LINKAGE	IONIC FORM	PARTICLE SIZE (μΜ)	KEY SAMPLES	COMMENTS	
CHO 411	4	Sodium	20	Oligosaccharides through DP11	Easier to regenerate than Ag+ form	
CHO 682	6	Lead	7	High resolution column, including sucrose/maltose/lactose	Pressure sensitive, low flow rates	
CHO 611	6	Sodium	10	Oligosaccharides through DP5		
CHO 6110H	6	Sodium	10	Fast analysis of simple sugars	PAD detector compatible	
CHO 620	6	Calcium	10	Versatile analysis of corn syrup, sugars, sugar alcohols		
CHO 782	7	Lead	7	Biomass sugar analysis	Flow rate limited	
CHO 882	8	Lead	7	Monosaccharides and cellulose products	Higher speed, lower resolution than CHO 682	
CHO 882 FA	8	Lead	7	Fast analysis of monosaccharides		
CHO 87C FA	8	Calcium	8	Fast analysis of simple sugars		
CHO 87MM	8	Sodium/ Calcium	8	Fast analysis of sugar alcohols		
USP L19	8	Calcium	8	Mannitol and Sorbitol - USP approved		
CHO 820	8	Calcium	9	General sugar analysis	Higher efficiency version of CHO 87C	
CHO 87C	8	Calcium	9	Industry standard for analysis of general sweeteners		
CHO 87K	8	Potassium	9	Sugar samples such as brewing wort, betaine analysis	Use with samples containing potassium	
CHO 87N	8	Sodium	9	Molasses and other sugars high salt samples	Easy to regenerate sodium form, low selectivity	
CHO 87P	8	Lead	9	Monosaccharides and cellulose products	Less resolution than CHO 882, high flow rate	

Durability

Since polymers are chemically stable, as long as the columns are used within the operating parameters, they last a long time. The key to long column lifetime when using polymeric gels is to keep the column at all times below the pressure maximum. Since temperature is a key component of pressure along with flow rate, it is extremely important to allow the column to reach temperature before starting the flow. The columns are also sensitive to water quality, so water purity is essential (minimum purity requirements 18M Ω). To reduce the column from being contaminated, sample preparation, as well as the use of guards and filters, extends column lifetime. In general, the higher the cross-linkage of the polymer and the larger the particle size, the greater the flow rate that can be used before reaching the maximum allowable pressure. Table 2 is a summary of properties for Concise Separations columns to aid in the choice of column for your sample.

Retention Charts

Another useful tool in choosing the best column for your sample is the use of retention charts. Compounds with at least one minute difference in retention time should be adequately separated. However, the wide variety of carbohydrates precludes developing a comprehensive chart for all compounds. Also, by using different temperatures and flow rates, the selectivity of the column can be altered to enhance the separation of the compounds. If your compound does not appear in a retention chart, or the ability of a column to separate your compounds is in question, please contact Concise Separations technical support. In addition to the retention charts, we have many chromatograms of a variety of applications showing separations using different test methods.

All columns in **Table 3** were tested using the recommended QC test conditions of flow rate and temperature.

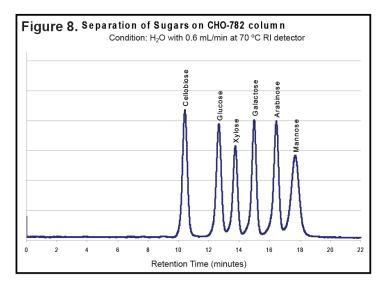
Table 3. Retention Table for CARBOSep Columns

COMPOUND	CHO 620	CHO 87N	CHO 87C & CHO 820	CHO 87P & CHO 882	CHO 682	CHO 87k
Nitrate	4.50	5.70	7.37	8.40	10.37	6.40
Maltoheptose	4.66	5.84	7.35	8.52	11.81	6.61
Maltohexose	4.78	5.94	7.45	8.80	13.31	6.74
Maltotpentose	5.00	6.11	7.60	9.34	13.15	7.02
Amiprylose	NA	5.74	7.75	9.46	NA	6.42
Stachyose	5.94	6.33	7.85	11.84	13.48	6.32
Maltotetrose	5.37	6.42	7.87	9.84	14.14	7.02
Melezitose	5.78	6.81	8.27	13.08	13.92	7.82
Raffinose	6.56	6.88	8.31	10.22	14.47	7.92
Maltotriose	6.68	6.98	8.35	10.54	15.24	8.16
Cellobiose	7.36	7.90	9.01	10.98	15.65	9.26
Trehalose	7.32	7.85	9.14	11.20	16.05	9.02
Sucrose	7.48	7.99	9.18	11.10	15.77	9.11
Maltose	7.59	8.08	9.24	11.54	16.68	9.48
Melibiose	7.67	8.19	9.43	11.74	17.70	9.72
Lactose	7.84	8.18	9.51	11.84	17.44	9.63
Lactulose	8.53	8.48	10.24	13.24	20.77	10.08
Glucose	9.36	10.72	11.24	13.38	19.21	12.55
Lactitol	9.16	8.45	12.24	19.50	33.30	9.34
Xylose	10.31	11.77	12.39	14.42	20.71	13.69
Maltitol	9.15	8.28	12.29	17.76	30.45	9.06
Galactose	10.29	11.44	13.89	15.16	22.39	13.36
Sorbose	10.22	11.08	12.93	15.24	22.45	12.66
Mannose	10.51	11.57	12.83	16.76	25.57	13.74
Rhamnose	10.41	11.08	12.93	15.26	22.63	12.83
Fructose	11.40	11.61	13.70	16.96	25.91	13.31
Fucose	11.33	12.34	13.89	16.44	24.23	14.39
Arabinose	11.63	12.64	14.00	16.32	24.02	14.72
Myo-inositol	11.83	12.48	14.34	20.06	35.65	14.08
Digitoxose	NA	12.41	14.27	NA	21.02	NA
Ribitol	11.95	11.26	15.62	20.44	30.79	11.84
Tagatose	NA	11.86	16.53	NA	NA	NA
Mannitol	12.76	10.81	17.89	24.98	40.10	11.42
Arabitol	13.23	11.64	18.43	25.24	39.89	12.10
Xylitol	14.61	12.16	22.00	31.10	51.22	12.64
Galactitol	14.41	11.15	20.53	31.60	52.50	11.61
Sorbitol	14.91	11.32	21.41	33.40	56.63	11.86
Ribose	16.46	11.52	21.99	28.59	55.00	14.16

New CARBOSep Column Applications

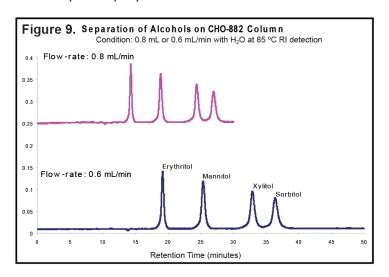
Biomass Analysis

One of the most important emerging areas of research is the development of alternative fuels. In response to the need for increased resolution and speed of analysis of key carbohydrate compounds generated during ethanol production, Concise Separations developed the CHO 782 column. The CHO 782 column rapidly separates key carbohydrates such as arabinose and mannose without loss of resolution.



Sugar Alcohols Analysis

Many sugar alcohols need a strong ligand exchange metal such as lead to separate properly. The sugar alcohols are strongly retained and separated, however the strong affinity for the lead metal can result in long analysis times. The CHO 882 column combines the mechanical strength of a higher cross-linked material, with the high efficiency of a smaller particle size, to separate a sugar alcohol sample effectively and rapidly.



Tips on Maintaining the Performance of CARBOSep Columns

The most important fact to remember when using CARBOSep columns is that the polystyrene divinylbenzene copolymer is a low cross-linked material. This polymeric packing has a limited resistance to flow rate and pressure, and will irreversibly compact and overpressure at a certain level. Unlike polymers, silica based materials are not flow rate sensitive and the relation between pressure and flow rate remains relatively constant. Therefore, the CARBOSep columns should be carefully monitored for pressure, and should be operated within the recommended flow rates and pressure specifications.

- Use column ovens to serve the dual purpose of increasing column efficiency and lowering column back pressure.
- Set the pressure shut off for the analytical test system at or slightly below the recommended pressure maximum for the column to prevent irreversible damage to the column.
- When installing, allow the column to warm up in the column oven for 15 minutes, and then start the flow rate below your target flow rate. After 15 minutes, increase the flow rate to the target flow rate and confirm that the column is operating at the expected back pressure.
- To increase the lifetime of your analytical column, we recommend the proper use of guard columns or cartridges. How frequently you change your guard column depends on pretreatment or purity of the sample.
- Filter and remove potentially harmful organics from the samples to decrease the need to change guard columns.
 Carefully monitor the guard columns for pressure increase and the chromatograms for changes in retention and efficiency to determine the approximate useful lifetime of the guard columns.

CARBOSep Catalog Numbers

CATALOG #	PART NAME	LENGTH
CHO-99-9850	CARBOSep CHO 411 Na Form Oligosaccharides	300 mm
CHO-99-9854	CARBOSep CHO 682 Pb Form Carbohydrate	300 mm
CHO-99-9751	CARBOSep CHO 611 Na Form Corn Syrup	300 mm
CHO-99-7752	CARBOSep CHO 611 OH Na Form Carbohydrate	150 mm
CHO-99-9753	CARBOSep CHO 620 Ca Form Carbohydrate	300 mm
СНО-99-7770	CARBOSep CHO 782 Pb Form Carbo & Biomass Analysis	300 mm
CHO-99-8770	CARBOSep CHO 882 Pb Form Carbohydrate	300 mm
CHO-99-5882	CARBOSep CHO 882 7.8 x 150 mm Pb Form Carbohydrate	150 mm
CHO-99-5860	CARBOSep CHO 87C FA Ca Form Fast Analysis Column	100 mm
CHO-99-9865	CARBOSep CHO 87MM Ca/Na Form Carbohydrate	300 mm
CHO-99-8453	CARBOSep USP L19 Ca Form Mannitol/Sorbitol Analysis	250 mm
CHO-99-9855	CARBOSep CHO 820 Ca Form Carbohydrate	300 mm
CHO-99-9860	CARBOSep CHO 87C Ca Form	300 mm
CHO-99-9862	CARBOSep CHO 87K K Form Carbohydrate	300 mm
CHO-99-9863	CARBOSep CHO 87N Na Form Carbohydrate	300 mm
CHO-99-9864	CARBOSep CHO 87P Pb Form Carbohydrate	300 mm

Customer Support

Please do not hesitate to contact us with any question about our products, or help with your application needs. By collaborating with customers to solve new sample separations, we not only provide solutions to problems for our valued customers, we discover new column methods and technologies that can benefit others in our industry. We encourage you to visit our website periodically for updates on new products and applications. We are continuously upgrading the website to provide easier access to specific applications and increase our valuable support information. Please feel free to contact us for website suggestions. Your opinion matters!

Email us: CustomerService@ConciseSeparations.com

Call us: 800-326-2685

Visit us: www.ConciseSeparations.com



2032 Concourse Dr. San Jose, CA 95131 USA 800-326-2685 © 2017 Concise Separations. All rights reserved. All other trademarks are the property of their respective owners. For research only. Not for use in diagnostic procedures. Concise Separations is a Division of Edge BioSystems, Inc.

ISO 9001:2008 Certified

30+ Years of World Class Polymer HPLC Manufacturing and Innovation